The Ultimate Guide to Writing Better Words for Your Songs: A Step-by-Step Blueprint for Crafting Lyrics that Captivate


Step 1: Brainstorming Ideas

The first step in writing better lyrics is to come up with some ideas. What do you want to write about? What are you passionate about? What stories do you want to tell?

Step 2: Refining Your Lyrics

Once you have some lyrics written, it's time to start refining them. This is where you'll really start to shape your song and give it its own unique voice.

 Be specific. Don't use vague language or generalizations. Instead, be as specific as possible about what you're trying to say.



How to Write Lyrics: Writing Better Words for Your

Songs by Rikky Rooksby

🚖 🚖 🚖 🚖 4.4 out of 5	
Language	: English
File size	: 803 KB
Text-to-Speech	: Enabled
Enhanced typesetting	: Enabled
Word Wise	: Enabled
Print length	: 375 pages
Screen Reader	: Supported



- Use vivid imagery. Paint a picture with your words. Use sensory details and specific examples to help your listeners visualize what you're singing about.
- **Use strong verbs. Verbs are the workhorses of a song. They're what make your lyrics move and breathe. Choose verbs that are active, vivid, and specific.
- **Create a clear structure. Your lyrics should have a clear beginning, middle, and end. The beginning should set the scene and introduce the main conflict, the middle should develop the conflict and raise the stakes, and the end should resolve the conflict and leave the listener with a lasting impression.
- **Get feedback. Share your lyrics with other people and get their feedback. This can be a great way to get new ideas and identify areas that need improvement.

Step 3: Putting It All Together

Once you've refined your lyrics, it's time to put it all together and create a song. This is where you'll add music and vocals and bring your song to life.

Songwriting Exercises


Here are a few songwriting exercises to help you get started:

 Freewriting. Set a timer for 10 minutes and write down whatever comes to mind. Don't worry about grammar or spelling, just let your thoughts flow freely.

- **Mind mapping. Start by writing down your song topic in the center of a piece of paper. Then, draw branches off of the central topic and write down any ideas that come to mind. Keep branching out until you have a web of ideas.
- **Lyric prompts. Find a list of lyric prompts online or in a songwriting book. Choose a prompt that inspires you and start writing.

Writing better words for your songs takes time and practice. But if you follow the steps in this guide and keep practicing, you'll be able to write lyrics that captivate your listeners and leave a lasting impression.

So what are you waiting for? Start writing today!




How to Write Lyrics: Writing Better Words for Your

Songs by Rikky Rooksby


🚖 🚖 🚖 🌟 4.4 out of 5	
Language	: English
File size	: 803 KB
Text-to-Speech	: Enabled
Enhanced typesetting : Enabled	
Word Wise	: Enabled
Print length	: 375 pages
Screen Reader	: Supported





The Bedtime Story of Love Between Daughter and Daddy

Once upon a time, there was a little girl named Lily who loved her daddy very much. Every night, before she went to bed, Lily and...



How to Stop the Aggressive Narcissist: Finding the Energy to Heal After Any

Understanding the Aggressive Narcissist Aggressive narcissists are individuals with a heightened sense of entitlement and superiority....