
Modern Tapestry Crochet Techniques: Embark on a Creative Adventure

Tapestry crochet is an ancient craft that has been revived in recent years, thanks to its versatility and the endless possibilities it offers for creative expression. Modern tapestry crochet techniques take this traditional art form to new heights, allowing you to create stunning works of art that are both functional and beautiful.



Modern Tapestry Crochet: Techniques, Projects,

Adventure by Ellen Anthony		
🚖 🚖 🚖 🌟 4.6 out of 5		
Language	: English	
File size	: 72805 KB	
Text-to-Speech	: Enabled	
Enhanced typesetting : Enabled		
Screen Reader	: Supported	
Print length	: 183 pages	



What is Tapestry Crochet?

Tapestry crochet is a technique that uses different colors and stitches to create a picture or design. It is similar to needlepoint, but instead of using a needle and thread, you use a crochet hook and yarn. Tapestry crochet can be used to create a wide variety of items, including wall hangings, pillows, blankets, and even clothing.

Modern Tapestry Crochet Techniques

Modern tapestry crochet techniques have taken this traditional craft form to new heights. Here are a few of the most popular techniques:

- Intarsia: With intarsia, you work with multiple colors of yarn at the same time, changing colors as you go to create a design. This technique allows you to create very detailed and intricate images.
- Bobbin lace: Bobbin lace is a type of lace that is made with a series of loops and knots. It can be used to create delicate and airy effects, and is often used in combination with tapestry crochet.
- Double crochet stitch: The double crochet stitch is taller than the single crochet stitch, which gives it a more textured look. It can be used to create a variety of effects, including cables and ruffles.
- Tunisian crochet stitch: The Tunisian crochet stitch is a unique stitch that creates a fabric that is both stretchy and textured. It can be used to create a variety of items, including scarves, shawls, and blankets.

Projects for Your Modern Tapestry Crochet Adventure

Now that you know a little bit about modern tapestry crochet techniques, it's time to start thinking about what you want to create. Here are a few ideas to get you started:


- Wall hanging: A tapestry crochet wall hanging is a great way to add a touch of personality to your home. You can create a design that is simple and elegant, or you can go all out and create a complex and detailed masterpiece.
- Pillow: A tapestry crochet pillow is a cozy and unique way to add a touch of style to your couch or bed. You can create a pillow in any size

or shape, and use any colors or designs that you like.

- Blanket: A tapestry crochet blanket is a beautiful and functional way to keep warm. You can create a blanket in any size or shape, and use any colors or designs that you like.
- Clothing: Tapestry crochet can also be used to create clothing, such as sweaters, dresses, and skirts. With a little creativity, you can create one-of-a-kind garments that are both stylish and comfortable.

Modern tapestry crochet techniques offer endless possibilities for creative expression. Whether you're a beginner or an experienced crocheter, there's a project out there that's perfect for you. So get your hook and yarn ready, and embark on a creative adventure today!






Modern Tapestry Crochet: Techniques, Projects,

Adventure by Ellen Anthony


🚖 🚖 🚖 🚖 4.6 out of 5		
Language	;	English
File size	:	72805 KB
Text-to-Speech	:	Enabled
Enhanced typesetting	:	Enabled
Screen Reader	:	Supported
Print length	:	183 pages





The Bedtime Story of Love Between Daughter and Daddy

Once upon a time, there was a little girl named Lily who loved her daddy very much. Every night, before she went to bed, Lily and...



How to Stop the Aggressive Narcissist: Finding the Energy to Heal After Any

Understanding the Aggressive Narcissist Aggressive narcissists are individuals with a heightened sense of entitlement and superiority....