
Bilingual Early Learning: Easy and Effective Ways to Teach Turkish to Kids



My First Turkish Tools in the Shed Picture Book with English Translations: Bilingual Early Learning & Easy Teaching Turkish Books for Kids (Teach & Learn Basic Turkish words for Children) by Alara S.

★ ★ ★ ★ ★ 4.7 out of 5 Language : English File size : 701 KB Text-to-Speech : Enabled Enhanced typesetting: Enabled Word Wise : Enabled Lending : Enabled Screen Reader : Supported Print length : 415 pages Paperback : 35 pages : 4.3 ounces Item Weight

Dimensions : 8.5 x 0.09 x 8.5 inches



Bilingualism has a plethora of benefits for children, including improved cognitive function, enhanced creativity, and increased cultural awareness. If you're a parent who wants to give your child a head start on learning Turkish, there are many easy and effective ways to do so.

In this article, we'll provide you with proven strategies and resources for teaching Turkish to young learners. We'll cover everything from choosing the right materials to creating a supportive learning environment.

Choosing the Right Materials

The first step to teaching Turkish to your child is to choose the right materials. There are a variety of resources available, including books, videos, and online games. It's important to choose materials that are age-appropriate and that will engage your child's interest.

Here are a few tips for choosing the right materials:

- Consider your child's age and interests. Are they more interested in stories, songs, or games?
- Choose materials that are interactive and engaging. The more your child enjoys the materials, the more likely they are to learn from them.

li>Look for materials that are created by native speakers of Turkish.

This will help your child to learn the correct pronunciation and grammar.

Creating a Supportive Learning Environment

In addition to choosing the right materials, it's also important to create a supportive learning environment for your child. This means providing them with plenty of opportunities to practice their Turkish and encouraging them to make mistakes.

Here are a few tips for creating a supportive learning environment:

Talk to your child in Turkish as much as possible. Even if your child doesn't understand everything you say, they will be exposed to the language and begin to pick up on new words and phrases.

- Read to your child in Turkish. This is a great way to introduce your child to new vocabulary and grammar. You can also point out words and phrases in the book as you read.
- Play games in Turkish. There are many fun and educational games that can help your child to learn Turkish. You can find these games online or at your local library.
- Encourage your child to make mistakes. Mistakes are a natural part of the learning process. Don't get discouraged if your child makes mistakes. Instead, provide them with feedback and encouragement.

Proven Strategies for Teaching Turkish to Kids

Now that you have chosen the right materials and created a supportive learning environment, you can start teaching Turkish to your child. Here are a few proven strategies:

- **Start with the basics.** Begin by teaching your child the basic sounds of Turkish. Once they have mastered the basics, you can move on to more complex concepts.
- **Use visuals.** Pictures, videos, and objects can help your child to learn new words and phrases. When you're teaching a new word, be sure to show your child a picture or object that represents the word.
- Make it fun. Learning a new language should be fun for children. Use games, songs, and other activities to make the learning process enjoyable.
- Be patient. Learning a new language takes time and effort. Don't get discouraged if your child doesn't grasp everything right away. Just keep practicing and they will eventually reach their goals.


Resources for Teaching Turkish to Kids

There are a variety of resources available to help you teach Turkish to your child. Here are a few of our favorites:

- Turkish Language Center at Indiana University: This website offers
 a variety of resources for teaching Turkish to kids, including videos,
 games, and lesson plans.
- **Turkish for Kids**: This website offers a variety of interactive games and activities for kids learning Turkish.
- Little Pim Turkish: This website offers a variety of video lessons and interactive games for kids learning Turkish.
- Rosetta Stone Turkish: This popular language learning software offers a variety of interactive lessons for kids learning Turkish.

Teaching Turkish to your child is a rewarding experience that can help them to develop a lifelong love for the language. By using the proven strategies and resources outlined in this article, you can help your child to succeed in their Turkish learning journey.

So what are you waiting for? Start teaching Turkish to your child today!




My First Turkish Tools in the Shed Picture Book with English Translations: Bilingual Early Learning & Easy Teaching Turkish Books for Kids (Teach & Learn Basic Turkish words for Children) by Alara S.

★ ★ ★ ★ ★ 4.7 out of 5Language: EnglishFile size: 701 KBText-to-Speech: Enabled

Enhanced typesetting: Enabled
Word Wise : Enabled
Lending : Enabled
Screen Reader : Supported
Print length : 415 pages
Paperback : 35 pages
Item Weight : 4.3 ounces


Dimensions : 8.5 x 0.09 x 8.5 inches





The Bedtime Story of Love Between Daughter and Daddy

Once upon a time, there was a little girl named Lily who loved her daddy very much. Every night, before she went to bed, Lily and...



How to Stop the Aggressive Narcissist: Finding the Energy to Heal After Any

Understanding the Aggressive Narcissist Aggressive narcissists are individuals with a heightened sense of entitlement and superiority....